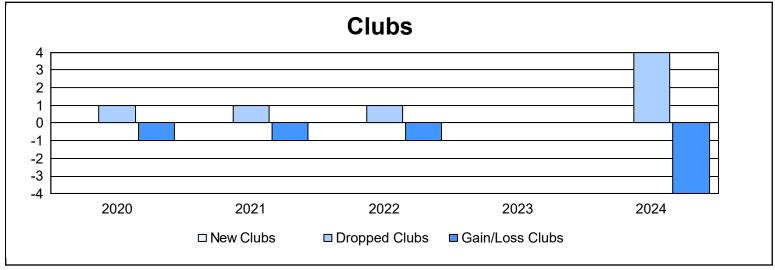
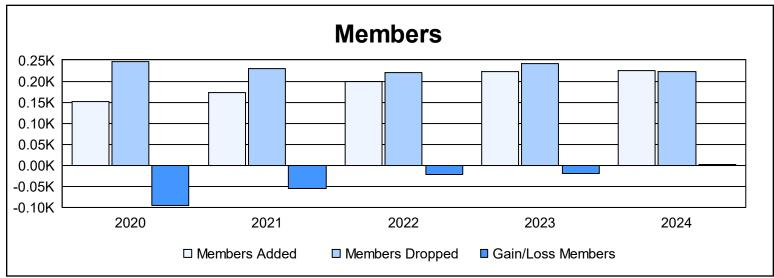
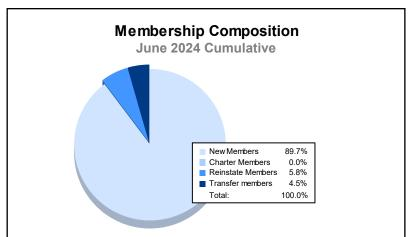
District 4 A2

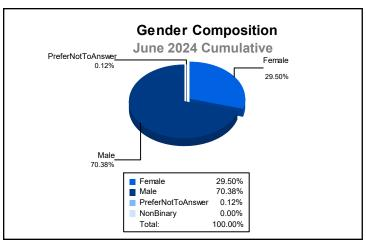
As of June 2024 Cumulative

Year	New Clubs	Dropped Clubs	Gain/ Loss Clubs	New Members	Charter Members	Reinstate Members	Transfer Members	Total Member Added	Total Members Dropped	Gain/ Loss Members
2019-2020	0	1	-1	136	3	6	6	151	247	-96
2020-2021	0	1	-1	161	2	6	4	173	229	-56
2021-2022	0	1	-1	182	3	10	4	199	221	-22
2022-2023	0	0	0	195	0	20	8	223	242	-19
2023-2024	0	4	-4	201	0	13	10	224	222	2
Average	0	1	-1	175	2	11	6	194	232	-38









MBR0065 Page 2 of 2 8/14/2024 5:22:54PM